

A300675-

base number

Temperature Options

1.To build a product code in our configurator select the specify button on the base model # product page

2. To build a manual product code on this datasheet choose from the options listed below in blue font and add the suffix to the base model #

GENERAL

Series: Lullaby	
Brand: Prolicht	
Division: Architectural	
Mounting Type: Suspension	
Mounting Location: Ceiling	
Subsatagony Acquetic	

Mounting Location. Ceiting	
Subcategory: Acoustic	
PHYSICAL	
Shape: Rectangle	
Length (mm): 450	
Length (in): 17 11/16	
Width (mm): 50	
Width (in): 1 151/ ₆	
Height (mm): 1250	
Height (in): 49 ³ / ₁₆	
Light Distribution: Direct	
Fixture Finish: ANC / ASH / BNA / BTC / BZE / CEL / EGG / EVG / FOG / F	0

/FST / FUA / IRI / IRO / KHA / LIC / LIM / MER / MSN / MUS / ONX / PEA / PLU / POL / PPY / RAY / ROY / RST / STE / SWD / TAN / TAU

Fixture Material: Aluminum

Cable Details: 2,000mm / 6,000mm Transparent Cable

ELECTRICAL

Lamp Type: LED Input Wattage (W): 9 Total Output Wattage (W): 8.2 Dimming: Non-Dimmable / 0-10V Dimming Driver Included: Yes Driver Location: Integrated Driver Type: Constant Current - Universal Driver Class: Class 2 Input Voltage (V): 120 - 277

Color Temperature (°K): 2700 / 3000 / 3500 / 4000 Max. Delivered Lumen (lm): 1138 / 1155 / 1172 / 1189

Nominal Lumen (lm): 1360 / 1380 / 1400 / 1420


CRI: >90 CRI Lamp Life (hrs): 80000

OPTICAL

Beam Angle: 80

RATINGS AND CERTIFICATIONS

Certified By: Certified for North American Standards





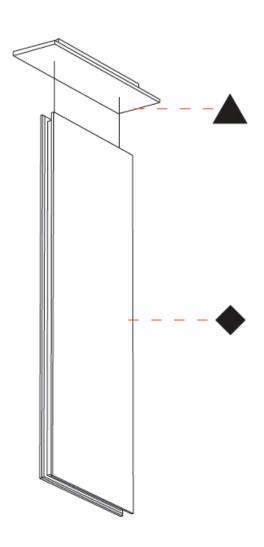






A300675-

PROJECT	
ТҮРЕ	
SPECIFIER	
QUANTITY	
DATE	







A300677-

base number

Col

Color Finish
Temperature Options

Cable Length

1.To build a product code in our configurator select the specify button on the base model # product page

2. To build a manual product code on this datasheet choose from the options listed below in blue font and add the suffix to the base model #

GENERAL

Series: Lullaby
Brand: Prolicht
Division: Architectural
Mounting Type: Suspension
Mounting Location: Ceiling
Subcategory: Acquistic

Subcategory: Acoustic

PHYSICAL

Shape: Rectangle

Length (mm): 1250

Length (in): 49 $\frac{3}{16}$ Width (mm): 50

Width (in): 1 $\frac{151}{6}$ Height (mm): 450

Height (in): 17 $\frac{11}{16}$ Light Distribution: Direct

Fixture Finish: ANC / ASH / BNA / BTC / BZE / CEL / EGG / EVG / FOS / FOS

Fixture Finish: ANC / ASH / BNA / BTC / BZE / CEL / EGG / EVG / FOG / FOS / FST / FUA / IRI / IRO / KHA / LIC / LIM / MER / MSN / MUS / ONX / PEA / PLU / POL / PPY / RAY / ROY / RST / STE / SWD / TAN / TAU

Fixture Material: Aluminum

Cable Details: 2,000mm / 6,000mm Transparent Cable

ELECTRICAL

Lamp Type: LED
Input Wattage (W): 26
Total Output Wattage (W): 23.7
Dimming: Non-Dimmable / 0-10V Dimming
Driver Included: Yes
Driver Location: Integrated
Driver Type: Constant Current - Universal
Driver Class: Class 2
Input Voltage (V): 120 - 277

LED

Color Temperature (°K): 2700 / 3000 / 3500 / 4000

Max. Delivered Lumen (lm): 3432 / 3482 / 3515 / 3582

Nominal Lumen (lm): 4100 / 4160 / 4200 / 4280

CRI: >90 CRI

Lamp Life (hrs): 80000

OPTICAL

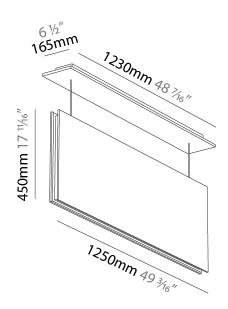
Beam Angle: 80

RATINGS AND CERTIFICATIONS

Certified By: Certified for North American Standards





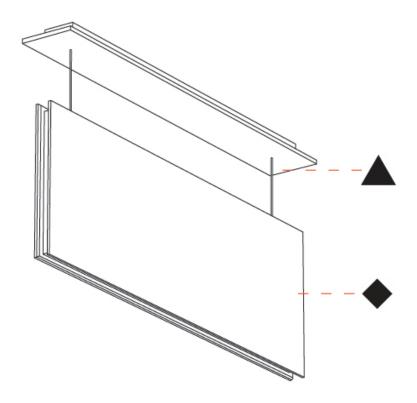






A300677-

PROJECT	
ТҮРЕ	
SPECIFIER	
QUANTITY	
DATE	







A300694-

base number

Temperature Options

1.To build a product code in our configurator select the specify button on the base model # product page

2. To build a manual product code on this datasheet choose from the options listed below in blue font and add the suffix to the base model #

GENERAL

Series: Lullaby	
Brand: Prolicht	
Division: Architectural	
Mounting Type: Suspension	
Mounting Location: Ceiling	
Subcategory: Acoustic	

Subcategory: Acoustic	
PHYSICAL	
Shape: Rectangle	
Length (mm): 1250	
Length (in): 49 ³ / ₁₆	
Width (mm): 50	
Width (in): 1 151/6	
Height (mm): 850	
Height (in): 33 $^{7}\!\!/_{16}$	
Light Distribution: Direct	
Fixture Finish: ANC / ASH / BNA / BTC / BZE / CEL / EGG / EVG / FC	G / FO

/FST / FUA / IRI / IRO / KHA / LIC / LIM / MER / MSN / MUS / ONX / PEA / PLU / POL / PPY / RAY / ROY / RST / STE / SWD / TAN / TAU

Fixture Material: Aluminum

Cable Details: 2,000mm / 6,000mm Transparent Cable

ELECTRICAL

Lamp Type: LED	
Input Wattage (W): 26	
Total Output Wattage (W): 23.7	
Dimming: Non-Dimmable / 0-10V Dimming	
Driver Included: Yes	
Driver Location: Integrated	
Driver Type: Constant Current - Universal	
Driver Class: Class 2	
Input Voltage (V): 120 - 277	

Color Temperature (°K): 2700 / 3000 / 3500 / 4000

Max. Delivered Lumen (lm): 3432 / 3482 / 3515 / 3582 Nominal Lumen (lm): 4100 / 4160 / 4200 / 4280 CRI: >90 CRI Lamp Life (hrs): 80000

OPTICAL

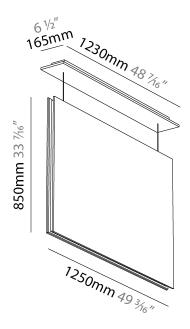
Beam Angle: 80

RATINGS AND CERTIFICATIONS

Certified By: Certified for North American Standards











A300694-

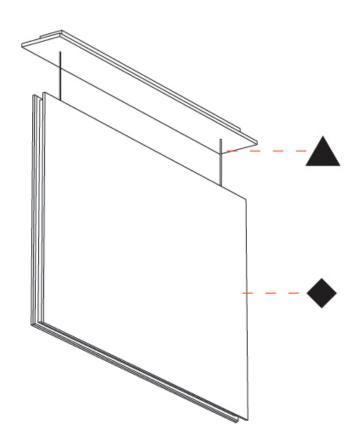
PROJECT

TYPE

SPECIFIER

QUANTITY

DATE







A300695-

base number

Color

Color Finish
Temperature Options

Finish Cable
Options Length

1.To build a product code in our configurator select the specify button on the base model # product page

2. To build a manual product code on this datasheet choose from the options listed below in blue font and add the suffix to the base model #

GENERAL

~-··-·	
Series: Lullaby	
Brand: Prolicht	
Division: Architectural	
Mounting Type: Suspension	
Mounting Location: Ceiling	
Subcategony: Acoustic	

Subcategory: Acoustic
PHYSICAL
Shape: Rectangle
Length (mm): 450
Length (in): 17 ¹¹ / ₁₆
Width (mm): 50
Width (in): 1 151/6
Height (mm): 850
Height (in): 33 ⁷ / ₁₆
Light Distribution: Direct

Fixture Finish: ANC / ASH / BNA / BTC / BZE / CEL / EGG / EVG / FOG / FOS / FST / FUA / IRI / IRO / KHA / LIC / LIM / MER / MSN / MUS / ONX / PEA /

PLU / POL / PPY / RAY / ROY / RST / STE / SWD / TAN / TAU

Fixture Material: Aluminum

Cable Details: 2,000mm / 6,000mm Transparent Cable

ELECTRICAL

Lamp Type: LED
Input Wattage (W): 9
Total Output Wattage (W): 8.2
Dimming: Non-Dimmable / 0-10V Dimming
Driver Included: Yes
Driver Location: Integrated
Driver Type: Constant Current - Universal
Driver Class: Class 2

LED

Color Temperature (°K): 2700 / 3000 / 3500 / 4000

Max. Delivered Lumen (lm): 1138 / 1155 / 1172 / 1189

Nominal Lumen (lm): 1360 / 1380 / 1400 / 1420

CRI: >90 CRI

Lamp Life (hrs): 80000


OPTICAL

Beam Angle: 80

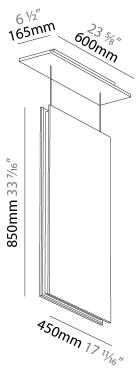
RATINGS AND CERTIFICATIONS

Input Voltage (V): 120 - 277

Certified By: Certified for North American Standards











A300695-

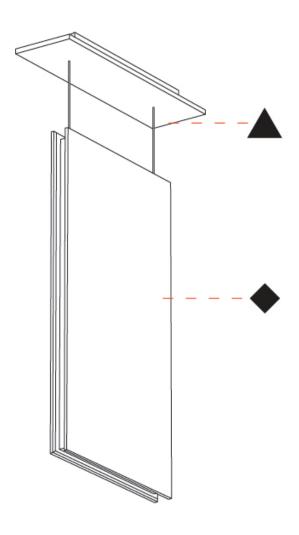
PROJECT

TYPE

SPECIFIER

QUANTITY

DATE







A300696- - Color Finish Cable Dimming Temperature Options Length

1.To build a product code in our configurator select the specify button on the base model # product page

2. To build a manual product code on this datasheet choose from the options listed below in blue font and add the suffix to the base model #

GENERAL

	Series: Lullaby
	Brand: Prolicht
	Division: Architectural
	Mounting Type: Suspension
	Mounting Location: Ceiling
	Subcategory: Acoustic

Subcategory: Acoustic
PHYSICAL
Shape: Rectangle
Length (mm): 650
Length (in): 25 % 16
Width (mm): 50
Width (in): 1 151/6
Height (mm): 1050
Height (in): 41 ⁵ / ₁₆
Light Distribution: Direct
Fixture Finish: ANC / ASH / BNA / BTC / BZE / CEL / EGG / EVG / FOG / FO

Fixture Finish: ANC / ASH / BNA / BTC / BZE / CEL / EGG / EVG / FOG / FOS / FST / FUA / IRI / IRO / KHA / LIC / LIM / MER / MSN / MUS / ONX / PEA / PLU / POL / PPY / RAY / ROY / RST / STE / SWD / TAN / TAU

Fixture Material: Aluminum

Cable Details: 2,000mm / 6,000mm Transparent Cable

ELECTRICAL

Lamp Type: LED (Zhaga Standard)
Input Wattage (W): 13
Total Output Wattage (W): 11.8
Dimming: Non-Dimmable / 0-10V Dimming
Driver Included: Yes
Driver Location: Integrated
Driver Type: Constant Current - Universal

Driver Class: Class 2

Input Voltage (V): 120 - 277

LED

Color Temperature (°K): 2700 / 3000 / 3500 / 4000

Max. Delivered Lumen (lm): 1716 / 1741 / 1758 / 1791

Nominal Lumen (lm): 2050 / 2080 / 2100 / 2140

CRI: >90 CRI

Lamp Life (hrs): 80000

OPTICAL

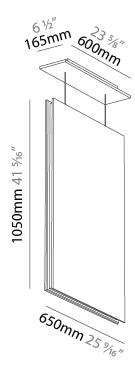
Beam Angle: 80

RATINGS AND CERTIFICATIONS

Certified By: Certified for North American Standards





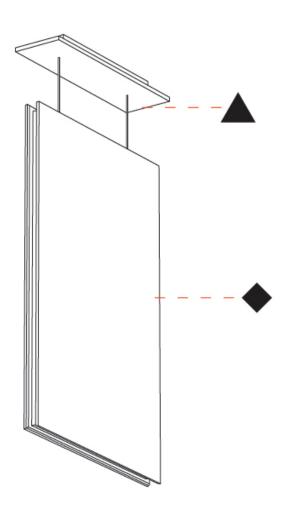






A300696-

PROJECT	
ТҮРЕ	
SPECIFIER	
QUANTITY	
DATE	







A300697-

base number

D Color

Color Finish
Temperature Options

Cable Length

1.To build a product code in our configurator select the specify button on the base model # product page

2. To build a manual product code on this datasheet choose from the options listed below in blue font and add the suffix to the base model #

GENERAL

Series: Lullaby
Brand: Prolicht
Division: Architectural
Mounting Type: Suspension
Mounting Location: Ceiling
Subcategopy Acquestic

Subcategory: Acoustic

PHYSICAL

Shape: Rectangle

Length (mm): 2250

Length (in): 88 $\frac{9}{16}$ Width (mm): 50

Width (in): 1 $\frac{1151}{6}$ Height (mm): 450

Height (in): 17 $\frac{11}{16}$ Light Distribution: Direct

Fixture Finish: ANC / ASH / BNA / BTC / BZE / CEL / EGG / EVG / FOG / FOS / FST / FUA / IRI / IRO / KHA / LIC / LIM / MER / MSN / MUS / ONX / PEA / PLU / POL / PPY / RAY / ROY / RST / STE / SWD / TAN / TAU

Fixture Material: Aluminum

Cable Details: 2,000mm / 6,000mm Transparent Cable

ELECTRICAL

Lamp Type: LED
Input Wattage (W): 47
Total Output Wattage (W): 42.7
Dimming: Non-Dimmable / 0-10V Dimming
Driver Included: Yes
Driver Location: Integrated
Driver Type: Constant Current - Universal
Driver Class: Class 2
Input Voltage (V): 120 - 277

LED

Color Temperature (°K): 2700 / 3000 / 3500 / 4000

Max. Delivered Lumen (lm): 6286 / 6378 / 6445 / 6562 Nominal Lumen (lm): 7510 / 7620 / 7700 / 7840

CRI: >90 CRI

Lamp Life (hrs): 80000

OPTICAL

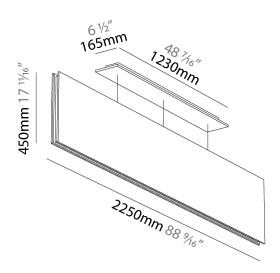
Beam Angle: 80

RATINGS AND CERTIFICATIONS

Certified By: Certified for North American Standards





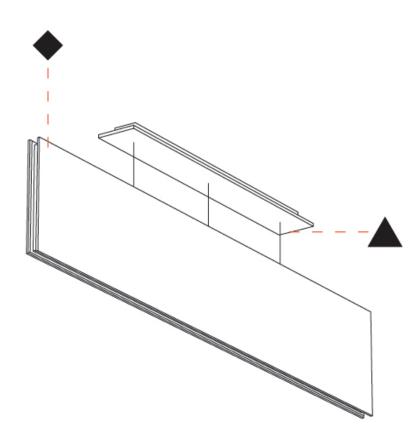






A300697-

PROJECT	
ТҮРЕ	
SPECIFIER	_
QUANTITY	
DATE	_







A300698-

base number

Temperature Options

1.To build a product code in our configurator select the specify button on the base model # product page

2. To build a manual product code on this datasheet choose from the options listed below in blue font and add the suffix to the base model #

GENERAL

Series: Lullaby Brand: Prolicht Division: Architectural Mounting Type: Suspension Mounting Location: Ceiling

Subcategory: Acoustic PHYSICAL Shape: Rectangle Length (mm): 2250 Length (in): 88 1/16 Width (mm): 50 Width (in): 1 151/6 Height (mm): 450 Height (in): 17 1/16

Light Distribution: Direct

Fixture Finish: ANC / ASH / BNA / BTC / BZE / CEL / EGG / EVG / FOG / FOS /FST / FUA / IRI / IRO / KHA / LIC / LIM / MER / MSN / MUS / ONX / PEA / PLU / POL / PPY / RAY / ROY / RST / STE / SWD / TAN / TAU

Fixture Material: Aluminum

Cable Details: 2,000mm / 6,000mm Transparent Cable

ELECTRICAL

Lamp Type: LED Input Wattage (W): 47 Total Output Wattage (W): 42.7 Dimming: Non-Dimmable / 0-10V Dimming Driver Included: Yes Driver Location: Integrated Driver Type: Constant Current - Universal Driver Class: Class 2

Color Temperature (°K): 2700 / 3000 / 3500 / 4000

Max. Delivered Lumen (lm): 6286 / 6378 / 6445 / 6562 Nominal Lumen (lm): 7510 / 7620 / 7700 / 7840 CRI: >90 CRI

Lamp Life (hrs): 80000

Input Voltage (V): 120 - 277

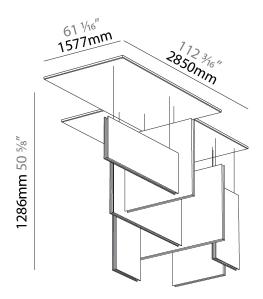
OPTICAL

Beam Angle: 80 **RATINGS AND CERTIFICATIONS**

Certified By: Certified for North American Standards











A300698-

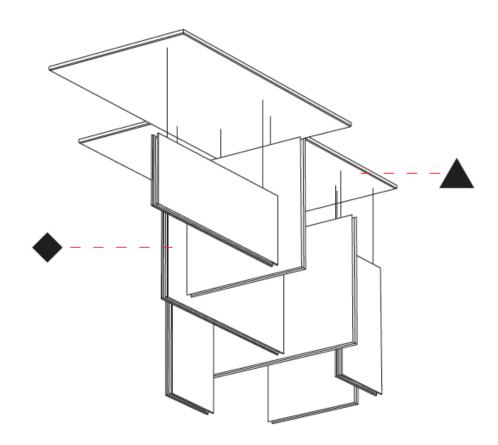
PROJECT

TYPE

SPECIFIER

QUANTITY

DATE







LULLABY

PROJECT TYPE SPECIFIER QUANTITY DATE

Fixture Finish



Digital: Not all screens are calibrated the same, and therefore, colors will appear differently betwee Physical: When texture is involved, there will be variations in color, character and tone within a pro



and between product families.



LULLABY

	PROJECT
	TYPE
	SPECIFIER
	QUANTITY
	DATE

LEGEND

100				-	1 1 1 5 1 1 1 1 1 1 1 1 1 1 1 1 1 1 1 1
<u></u>	floor-mounted	¥	pivotable	⊛	special LED (upon request) RGB, RGBW, tunable, gold+, meat+, art+, fashion+
7	wall and ceiling: recessed and surface mounted	C	rotating	0	warm dim / natural dimming LED
\uparrow	ceiling-mounted and wall-mounted	Œ	illuminate tilted	0	rechargeable battery powered
\rightarrow	wall-mounted	I	color of suspension cable	in the second	fixture with natural vivid LED (upon request)
Y	omni-directional light distribution	1	length of suspension cable	CRI	color rendering index
À	direct light distribution	Δ	reflector degree selection	℃	color temperature
X	direct/indirect light distribution	s s	super spot	(LM)	lumen (luminous flux)
Y	indirect light distribution	*	lens	₩	efficacy (lumens per watt)
	asymmetric light distribution	8	lens pack	UGR	Unified Glare Rating (UGR) range from 5-40
$\overline{\Lambda}$	aura light distribution	0	shine ring	*	marine grade (AISI 316 stainless steel)
R	round wall or ceiling cut-out	\odot	integrated shine ring with diffuser	30	walk on
\Box	square wall or ceiling cut-out		free individual colors 01-29	②	drive on
4	the supplied jig specifies the cutout dimensions	Ĉ	individual colors: 00 (free of charge), 01-25 (extra charge)	DSC	Dark Sky Compliance
□ ←,→	minimum distance (meters) lamp - object	♦	luminaire part to be colored (F1)	Ġ	Americans with Disabilities Act (less than 4" off the wall located between 27"-84" from floor)
$\hat{\pm}$	recessed depth		luminaire part to be colored (F2)		lamp protected against explosion
<u></u>	ceiling thickness in mm		luminaire part to be colored (F3)	4	blown glass using traditional methods by master glass blower
1	ceiling thickness selection		luminaire part to be colored (F4)	()	acoustic material
	dimmable DP (phase), DV (0-10V), DD (dali), DS (step-dim)	•	luminaire part to be colored (F5)		protection class I, protection insulation
	included or excluded LED driver/transformer/ control gear	•	color of 3-circuit adaptor		protection class II, protection insulation
8	separately switchable	\odot	indirect diffuser		ETL Certified to UL and CSA Standards
•	sensor	0	direct diffuser	շ (Մ) սո	UL Certified to UL and CSA Standards
	remote control	1	ball-proof (upon request)	(II)	CSA Certified to UL and CSA Standards
9	available upon request	O	accessory	Z	Certified for North American Standards

IP RATING

IP20	protected against ingress of solid bodies greater than 12.5mm (finger)
IP33	protected against ingress of solid bodies greater than 2.5mm protected against sprays of water up to 60 degrees from the vertical (rain)
IP40	protected against ingress of solid bodies greater than 1mm (wire) no protection against the ingress of moisture
IP43	protected against ingress of solid bodies greater than 1mm (wire) protected against sprays of water up to 60 degrees from the vertical (rain)
IP44	protected against ingress of solid bodies greater than 1mm (wire) protected against water splashed from all directions
IP54	protected against limited ingress of dust (wet rooms/covered outdoor areas) protected against water splashed from all directions
IP65	protected against ingress of dust protected against jets of water
IP66	protected against ingress of dust protected against powerful jets of water or heavy seas
IP67	protected against ingress of dust protected against immersion of water between 15cm - 1m for 30 minutes
IP68	protected against ingress of dust protected against immersion of water under pressure for long periods

IK RATING

100000	288 (400 C) - 26 5 (100 C) - 26 5 (
IK02	protected against 0.2 joules impact (equivalent to 0.25kg mass dropped from 80mm above the surface)
ІКОЗ	protected against 0.35 joules impact (equivalent to 0.25kg mass dropped from 140mm above the surface)
IK04	protected against 0.5 joules impact (equivalent to 0.25kg mass dropped from 200mm above the surface)
IK05	protected against 0.7 joules impact (equivalent to 0.25kg mass dropped from 280mm above the surface)
IK06	protected against 1 joules impact (equivalent to 0.25kg mass dropped from 400mm above the surface)
IK07	protected against 2 joules impact (equivalent to 0.5kg mass dropped from 400mm above the surface) $$
IK08	protected against 5 joules impact (equivalent to 1.7kg mass dropped from 300mm above the surface)
IK09	protected against 10 joules impact (equivalent to 5.0kg mass dropped from 200mm above the surface)

protected against 20 joules impact (equivalent to 5.0kg mass dropped from 400mm above the surface)

protected against 0.14 joules impact (equivalent to 0.25kg mass dropped from 56mm above the surface)